

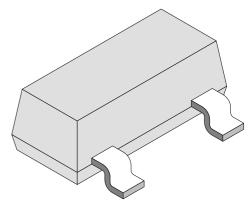
BAT54/A/C/S

Vishay Telefunken

Surface Mount Schottky Barrier Diodes

Features

- Low Turn-on Voltage
- Fast Switching
- PN Junction Guard Ring for Transient and ESD Protection



94 8550

Absolute Maximum Ratings

Parameter	Test Conditions	Symbol	Value	Unit
Repetitive peak reverse voltage =Working peak reverse voltage =DC Blocking voltage		V _{RRM} =V _{RWM} =V _R	30	<
Peak forward surge current	t _p <1s , on fiberglass substrate	I _{FSM}	600	mA
Repetitive peak forward current	on fiberglass substrate	I _{FRM}	300	mA
Average forward current		I _{FAV}	100	mΑ
Forward current	on fiberglass substrate	١ _F	200	mΑ
Power dissipation	on fiberglass substrate	Pd	200	mW
Junction and storage temperature range		T _j =T _{stg}	-55+125	°C

Maximum Thermal Resistance

T_i = 25°C

Parameter	Test Conditions	Symbol	Value	Unit
Junction ambient		R _{thJA}	500	K/W

Vishay Telefunken

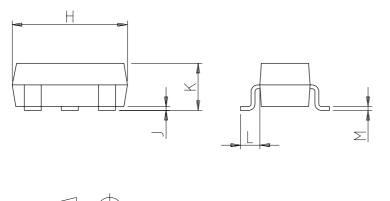


Electrical Characteristics

$T_i = 25^{\circ}C$

Parameter	Test Conditions	Symbol	Min	Тур	Max	Unit
Forward voltage	I _F =0.1mA, t _p <300μs, duty cycle <2%	V _F			240	mV
	I _F =1mA, t _p <300μs, duty cycle <2%	V _F			320	mV
	I _F =10mA, t _p <300μs, duty cycle <2%	VF			400	mV
	I _F =30mA, t _p <300μs, duty cycle <2%	VF			500	mV
	I _F =100mA, t _p <300μs, duty cycle <2%	VF			1000	mV
Reverse current	V _R =25V, t _p <300µs, duty cycle <2%	I _R			2	μA
Breakdown voltage	I _R =100μA	V _(BR)	30			V
Diode capacitance	V _R =1V, f=1MHz	C _D			10	рF
Reverse recovery time	I_F =10mA through I_R =10mA to I_R =1mA, R_L =100 Ω	t _{rr}			5	ns

Dimensions in mm



14384

001 25			
Dim	Min	Max	
А	0.37	0.50	
В	1.19	1.40	
C	2.10	2.50	
D	0.89	1.05	
E	0.45	0.61	
G	1.78	2.05	
Н	2.79	3.05	
J	0.013	0.15	
Κ	0.89	1.10	
L	0.45	0.61	
М	0.076	0.130	
All Dimensions in mm			

SOT-23

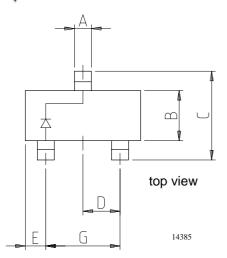
technical drawings according to DIN specifications

Case: SOT23, molded plastic Terminals: Solderable per MIL-STD-202, Method 208 Polarity: see diagrams below Mounting position: any Approx. weight: 0.008 grams

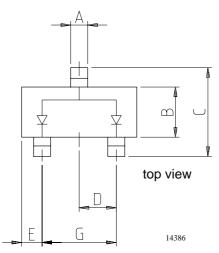


BAT54/A/C/S

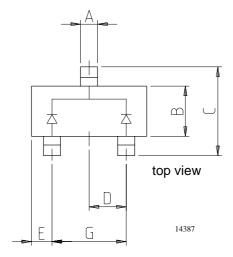
Vishay Telefunken



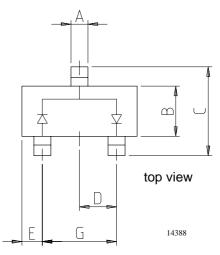
BAT54



BAT54A, common anode



BAT54C, common cathode



BAT54S, connected in series

BAT54/A/C/S

Vishay Telefunken



Ozone Depleting Substances Policy Statement

It is the policy of Vishay Semiconductor GmbH to

1. Meet all present and future national and international statutory requirements.

2. Regularly and continuously improve the performance of our products, processes, distribution and operating systems

with respect to their impact on the health and safety of our employees and the public, as well as their impact on the environment.

It is particular concern to control or eliminate releases of those substances into the atmosphere which are known as ozone depleting substances (ODSs).

The Montreal Protocol (1987) and its London Amendments (1990) intend to severely restrict the use of ODSs and forbid their use within the next ten years. Various national and international initiatives are pressing for an earlier ban on these substances.

Vishay Semiconductor GmbH has been able to use its policy of continuous improvements to eliminate the use of ODSs listed in the following documents.

- 1. Annex A, B and list of transitional substances of the Montreal Protocol and the London Amendments respectively
- 2. Class I and II ozone depleting substances in the Clean Air Act Amendments of 1990 by the Environmental Protection Agency (EPA) in the USA
- 3. Council Decision 88/540/EEC and 91/690/EEC Annex A, B and C (transitional substances) respectively.

Vishay Semiconductor GmbH can certify that our semiconductors are not manufactured with ozone depleting substances and do not contain such substances.

We reserve the right to make changes to improve technical design and may do so without further notice. Parameters can vary in different applications. All operating parameters must be validated for each customer application by the customer. Should the buyer use Vishay-Telefunken products for any unintended or unauthorized application, the buyer shall indemnify Vishay-Telefunken against all claims, costs, damages, and expenses, arising out of, directly or indirectly, any claim of personal damage, injury or death associated with such unintended or unauthorized use.

> Vishay Semiconductor GmbH, P.O.B. 3535, D-74025 Heilbronn, Germany Telephone: 49 (0)7131 67 2831, Fax number: 49 (0)7131 67 2423